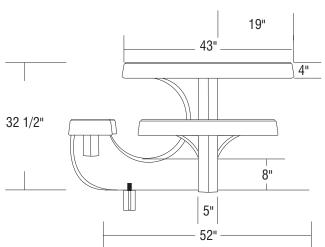
MODEL# 107AC - ROUND CONCRETE PICNIC TABLE W/WHEELCHAIR ENTRY

OUTDOOR CREATIONS, INC. CUSTOMER APPROVAL x

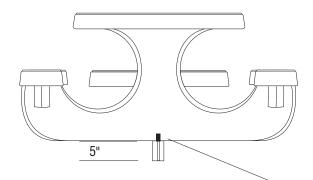
SCALE: 1" = 24"

DRAWN BY: MNC

SIDE ELEVATION



SECOND SIDE ELEVATION



- 1. Concrete mix design to include a mixture of Portland Cement, water, coarse and fine aggregates, pure mineral oxide coloring agents (when applicable) to yield a minimum compressive strength of 5000 psi.

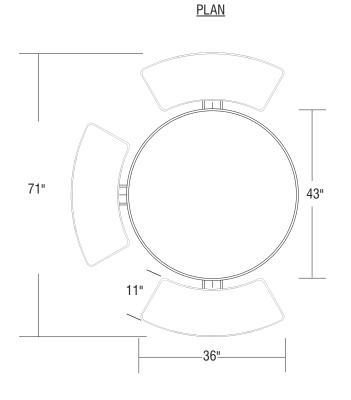
 2. Final product shall be reinforced with #4 and #5 rebar grid.

 3. Product is cast in 1-piece with no assembly required.

- 4. Hairline cracks may develop over time. These are not structural failures, but inherent characteristics of the material
- 5. Air pockets are a common occurrence in precast products. The frequency and size of air pockets are variable and to be
- expected, especially on vertical surfaces.

 6. Concrete corners and edges will chip if not handled according to guidelines. Patch kits are available but may or may not blend
- and can be variable.

 7. There is a level of care and maintenance associated with your product and is the responsibility of the end user. Choosing the right sealer can help minimize those costs.



Threaded coil insert and rod provided with table for mechanical attachment into 3" dia. Grout pocket on site by others.

*Table MUST be mechanically attached.

WEIGHT: 2000 LBS

TEXTURE: COLOR: SEALER:



OUTDOOR **CREATIONS** MC.

2270 Barney Street Anderson, CA 96007 (530) 365-6106 FAX (530) 365-5129